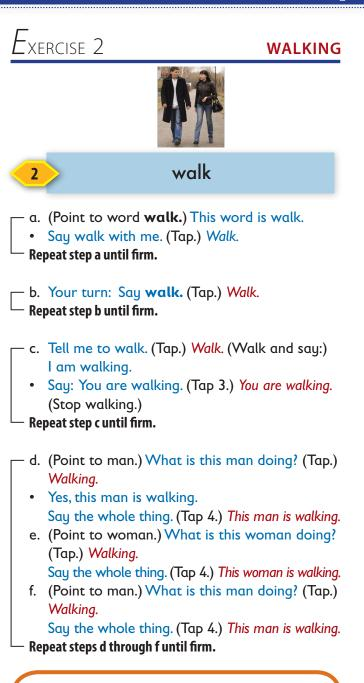
Note: Students will need a pencil for Exercises 13 and 16.

Exercise 1

SAY SENTENCES

- a. Say: The woman is sleeping. (Tap 4.) The woman is sleeping.
- Say: The man is standing. (Tap 4.) The man is standing.
- Say: This dog is eating. (Tap 4.) This dog is eating.
- Repeat step a until firm.
- b. Say: This is (pause) a car. (Tap 4.) This is a car.
- Say: This is (pause) a cup. (Tap 4.) This is a cup.
- Say: These are (pause) cups. (Tap 3.) These are cups.
- c. Say: These are boys. (Tap 3.) These are boys.
- Say: These are cats. (Tap 3.) These are cats.
- Say: These are pencils. (Tap 3.) These are pencils.
- Repeat steps b and c until firm.
- d. Say: This is not a tree. (Tap 5.) This is not a tree.
- Say: This is not a pencil. (Tap 5.) This is not a pencil.
- Say: This is not a shoe. (Tap 5.) This is not a shoe.
- Say: This is not a boy. (Tap 5.) This is not a boy.
- e. Say: You are sleeping. (Tap 3.) You are sleeping.
- Say: You are nodding. (Tap 3.) You are nodding.
- Say: I am waving. (Tap 3.) I am waving.
- Say: I am not eating. (Tap 4.) I am not eating.
- Repeat steps d and e until firm.



INDIVIDUAL TURNS

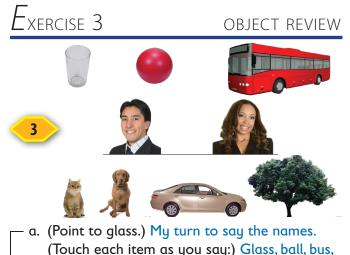
(Call on individual students to do one of the following tasks:)

• (Point to man.) What is this man doing? Walking.

Say the whole thing. This man is walking.

• (Point to woman.) What is this woman doing? Walking.

Say the whole thing. This woman is walking.



(Touch each item as you say:) Glass, ball, bu man, woman.

b. Your turn:

- (Point to glass.) What is this? (Tap 2.) A glass.
- (Point to ball.) What is this? (Tap 2.) A ball.
- (Point to bus.) What is this? (Tap 2.) A bus.
- (Point to man.) What is this? (Tap 2.) A man.
- (Point to woman.) What is this? (Tap 2.) A woman.

Repeat steps a and b until firm.

c. Your turn to say the names:

- (Point to glass.) (Tap.) Glass.
- (Point to ball.) (Tap.) Ball.
- (Point to bus.) (Tap.) Bus.
- (Point to man.) (Tap.) Man.
- (Point to woman.) (Tap.) Woman.
- (Point to cat.) (Tap.) Cat.
- (Point to dog.) (Tap.) Dog.
- (Point to car.) (Tap.) Car.
- (Point to tree.) (Tap.) Tree.

Repeat step c until firm.

INDIVIDUAL TURNS

(Call on individual students to do one or two of the following tasks:)

- (Point to ball.) What is this? A ball.
- (Point to man.) What is this? A man.
- (Point to dog.) What is this? A dog.
- (Point to car.) What is this? A car.
- (Point to tree.) What is this? A tree.
- (Point to woman.) What is this? A woman.
- (Point to glass.) What is this? A glass.
- (Point to cat.) What is this? A cat.
- (Point to bus.) What is this? A bus.

- Exercise 4
 CHAIRS

 4a
 these
 this

 a. (Point to word these.) Say these. (Tap.) These.
 These

 Repeat step a until firm.
 These
- b. (Point to word **this.**) Say **this.** (Tap.) *This.* — **Repeat step b until firm.**

c. (Point to word these.) Say these. (Tap.) These.
Repeat step c until firm.



- d. Say: These are cups. (Tap 3.) These are cups.
 - Say: These are pencils. (Tap 3.) These are pencils.
 - Say: These are shoes. (Tap 3.) These are shoes.
 - Say: These are chairs. (Tap 3.) These are chairs.
 - Say: These are trees. (Tap 3.) These are trees.
- Repeat step d until firm.
- e. (Point to chair row.) These are chairs.
 - What are these? (Tap.) Chairs. Say the whole thing. (Tap 3.) These are chairs.
 - f. (Point to tree row.) These are trees.
 - What are these? (Tap.) Trees. Say the whole thing. (Tap 3.) These are trees.

Repeat steps e and f until firm.

- g. Your turn to count chairs. (Touch 1 chair, then 2 chairs, then 3 chairs as you and students count:) 1 chair, 2 chairs, 3 chairs.
 - How many chairs? (Tap.) 3.
 - h. Your turn to count trees. (Touch 1 tree, then 2 trees, then 3 trees as students count:) 1 tree, 2 trees, 3 trees.
- Repeat steps g and h until firm.

- i. (Point to a chair.) This is a chair.
 What is this? (Tap 2.) A chair.
 - (Point to chairs.) Your turn: What are these? (Tap.) *Chairs*.
 - (Point to a chair.) What is this? (Tap 2.) A chair.
 - (Point to trees.) What are these? (Tap.) Trees.
 - (Point to a tree.) What is this? (Tap 2.) A tree.
 - j. (Point to chairs.) What are these? (Tap.) *Chairs.* Say the whole thing. (Tap 3.) *These are chairs.*
 - (Point to a chair.) What is this? (Tap 2.) A chair. Say the whole thing. (Tap. 4.) This is a chair.
- Repeat steps i and j until firm.

Exercise 5

STATEMENT CHAINS







- a. (Point to dog walking.) What is this? (Tap 2.) A dog.
- Is this dog walking? (Tap.) Yes.
 Say the whole thing about this dog. (Tap 4.) This dog is walking.
- b. (Point to eating dog.) What is this? (Tap 2.) A dog.
- Is this dog walking? (Tap.) No.
- What is this dog doing? (Tap.) *Eating.* Say the whole thing. (Tap 4.) *This dog is eating.*
- Repeat steps a and b until firm.
- c. (Point to dog sleeping.) What is this? (Tap 2.) A dog.
- Is this dog walking? (Tap.) No.
- What is this dog doing? (Tap.) Sleeping. Say the whole thing. (Tap 4.) This dog is sleeping.
- d. (Point to walking dog.) What is this dog doing? (Tap.) *Walking*.
- Say the whole thing. (Tap 4.) This dog is walking.
- Repeat steps c and d until firm.

INDIVIDUAL TURNS

(Call on individual students to do one of the following tasks:)

- (Point to dog eating.) What is this? A dog.
 What is this dog doing? Eating.
 Say the whole thing about this dog. This dog is eating.
- (Point to dog walking.) What is this? A dog. What is this dog doing? Walking. Say the whole thing about this dog. This dog is walking.
- (Point to dog sleeping.) What is this? A dog. What is this dog doing? Sleeping. Say the whole thing about this dog. This dog is sleeping.

Exercise 6 door hand horse



- a. (Point to door.) My turn: What is this? (Tap 2.) A door.
 - Say door with me. (Tap.) Door.
 - Your turn: Say door. (Tap.) Door.
- Repeat step a until firm.
- b. (Point to door.) What is this? (Tap 2.) A door.
 Say the whole thing. (Tap 4.) This is a door.
 Repeat step b until firm.
- c. (Point to hand.) My turn: What is this? (Tap 2.) A hand.
- Say hand with me. (Tap.) Hand.
- Your turn: Say hand. (Tap.) Hand.
- Repeat step c until firm.
- d. (Point to hand.) What is this? (Tap 2.) A hand.
 Say the whole thing. (Tap 4.) This is a hand.
 Repeat step d until firm.
- e. (Point to door.) What is this? (Tap 2.) A door.
- (Point to hand.) What is this? (Tap 2.) A hand.
- Repeat step e until firm.

- f. (Point to horse.) My turn: What is this? (Tap 2.) A horse.
- Say horse with me. (Tap.) Horse.
- Your turn: Say horse. (Tap.) Horse.
- Repeat step f until firm.
- g. (Point to horse.) What is this? (Tap 2.) A horse.
 Say the whole thing. (Tap 4.) This is a horse.
 Repeat step g until firm.
- h. My turn: Name these things. (Touch each object as you say:) Door, hand, horse.
- Your turn: Name these things. (Touch each object as students say:) *Door, hand, horse*. **Repeat step h until firm.**
- i. (Point to hand.) What is this? (Tap 2.) A hand.
 - (Point to horse.) What is this? (Tap 2.) A horse.
- (Point to door.) What is this? (Tap 2.) A door. Repeat step i until firm.



- a. (Face students.)
 - Your turn: Count to 8. (Tap 8 times.) 1, 2, 3, 4, 5, 6, 7, 8.
 - Your turn: Count to **7.** (Tap 7 times.) *1, 2, 3, 4, 5, 6,* 7.
 - Your turn: Count to **5.** (Tap 5 times.) *1*, *2*, *3*, *4*, *5*.
- Repeat step a until firm.
- b. (Point to objects.)
- Your turn to count these things. (Touch objects as students count:) 1, 2, 3, 4, 5, 6, 7, 8.
- How many things? (Tap.) 8.
- (Point to a dog.) What is this thing? (Tap 2.) A dog.

- (Point to a cat.) What is this thing? (Tap 2.) A cat.
- (Point to shoe.) What is this thing? (Tap 2.) A shoe.

Repeat step b until firm.

- c. Your turn: Count the dogs to yourself and raise your hand. (Touch each dog as students count to themselves.)
- How many dogs? (Tap.) 3.
- d. Your turn: Count the cats to yourself and raise your hand. (Tap each cat as students count to themselves.)
- How many cats? (Tap.) 4.
- e. Your turn: Count the shoes to yourself and raise your hand. (Touch shoe as students count to themselves.)
- How many shoes? (Tap.) 1.
- Repeat steps c through e until firm.



- f. (Point to objects.) Count all these things. (Tap 8 times.) *1, 2, 3, 4, 5, 6, 7, 8*.
 - How many things? (Tap.) 8.
 - g. (Point to pencil.) What is this thing? (Tap 2.) A *pencil*.
 - (Point to cup.) What is this thing? (Tap 2.) A cup.
 - h. Everybody, count all the things again. (Tap 8 times.) *1, 2, 3, 4, 5, 6, 7, 8*.

- Repeat steps f through h until firm.



— Repeat step a until firm.

- b. (Point to boys.) What are these? (Tap.) Boys.
 Say the whole thing. (Tap 3.) These are boys.
 Repeat step b until firm.
- c. (Point to cats.) What are these? (Tap.) Cats.
 Say the whole thing. (Tap 3.) These are cats.
 Repeat step c until firm.
- d. (Point to cups.) What are these? (Tap.) Cups.
 Say the whole thing. (Tap 3.) These are cups.
 Repeat step d until firm.

INDIVIDUAL TURNS

(Call on individual students to do one of the following tasks:)

- (Point to a pencil.) What is this? A pencil. Say the whole thing. This is a pencil.
- (Point to cups.) What are these? Cups. Say the whole thing. These are cups.
- (Point to a cup.) What is this? A cup. Say the whole thing. *This is a cup*.
- (Point to boys.) What are these? Boys. Say the whole thing. These are boys.
- (Point to a boy.) What is this? A boy. Say the whole thing. *This is a boy.*
- (Point to a cat.) What is this? A cat. Say the whole thing. This is a cat.
- (Point to cats.) What are these? Cats. Say the whole thing. These are cats.

Exercise 9

GREETINGS



a. (Point to word Hello.) Say hello. (Tap.) Hello.
(Point to word Hi.) Say hi. (Tap.) Hi.

Repeat step a until firm.

- b. (Point to man **1.**) Say hello. (Tap.) *Hello.* (Point to man **2.**) Say hi. (Tap.) *Hi*.
 - (Point to man 1.) Say it. (Tap.) Hello.
 (Point to man 2.) Say it. (Tap.) Hi.
- Repeat step b until firm.


- c. (Point to words How are you?) Say: How are you? (Tap 3.) How are you?
 - (Point to word **Fine.**) Fine.
 - Your turn: Say fine. (Tap.) Fine.
- Repeat step c until firm.
- d. (Point to man 3.) Say: How are you? (Tap 3.) How are you?
 - (Point to man 4.) Say fine. (Tap.) Fine.
 - (Point to man 3.) Say it. (Tap 3.) How are you?
 - (Point to man 4.) Say it. (Tap.) Fine.
- Repeat step d until firm.
- e. (Point to man **1.**) Say it. (Tap.) Hello.
 - (Point to man 2.) Say it. (Tap.) Hi.
 - (Point to man 3.) Say it. (Tap 3.) How are you?
 - (Point to man 4.) Say it. (Tap.) Fine.
- Repeat step e until firm.
- f. (Point to words **How are you?**) Say: How are you? (Tap 3.) *How are you*?
- (Point to word **Good.**) Say good. (Tap.) Good.
- (Point to man **5.**) Say: How are you? (Tap 3.) How are you?
- (Point to man 6.) Say good. (Tap.) Good.
- (Point to man 5.) Say it. (Tap 3.) How are you?
- (Point to man 6.) Say it. (Tap.) Good.
- Repeat step f until firm.
- g. (Point to man **1.**) Say it. (Tap.) Hello.
 - (Point to man **2.**) Say it. (Tap.) Hi.
 - (Point to man 3.) Say it. (Tap 3.) How are you? (Point to man 4.) Say fine. (Tap.) Fine.
 - (Point to man 5.) Say it. (Tap 3.) How are you? (Point to man 6.) Say it. (Tap.) Good.

Repeat step g until firm.

INDIVIDUAL TURNS

(Call on individual students to do one of the following tasks:)

- (Point to man 1.) Say it. Hello.
 (Point to man 2.) Say it. Hi.
- (Point to man 3.) Say it. How are you?
 (Point to man 4.) Say it. Fine.
- (Point to man 5.) Say it. How are you?
- (Point to man 6.) Say it. Good.



- d. (Point to girl.) What is this? (Tap 2.) A girl.
 - What is the girl doing? (Tap.) Standing. Say the whole thing about the girl. (Tap 4.) The girl is standing.
- Repeat step d until firm.
- e. (Point to dog.) What is this? (Tap 2.) A dog.
 - What is the dog doing? (Tap.) Standing. Say the whole thing about the dog. (Tap 4.) The dog is standing.
- Repeat step e until firm.
- f. (Point to boy.) What is this? (Tap 2.) A boy.
 - What is **the** boy doing? (Tap.) Sitting. Say the whole thing about the boy. (Tap 4.) The boy is sitting.
- Repeat step f until firm.
- g. (Point to woman.) What is this? (Tap 2.) A woman.
- What is the woman doing? (Tap.) Sitting. Say the whole thing about the woman. (Tap 4.) The woman is sitting.

· Repeat step g until firm.

Exercise 11 **BICYCLE MOTORCYCLE**





- a. (Point to bicycle.) Bicycle.
- Say bicycle. (Tap as you and students say:) *Bicycle*.
- Your turn: Say **bicycle.** (Tap.) *Bicycle*.
- Repeat step a until firm.
- b. (Point to motorcycle.) Motorcycle.
- Say motorcycle. (Tap as you and students say:) *Motorcycle*.
- Your turn: Say motorcycle. (Tap.) Motorcycle.
- Repeat step b until firm.
- c. (Point to bicycle.) My turn: What is this? (Tap 2.) A bicycle.
- Your turn: What is this? (Tap 2.) A bicycle. Say the whole thing. (Tap 4.) This is a bicycle.
- Repeat step c until firm.
- d. (Point to motorcycle.) My turn: What is this? (Tap 2.) A motorcycle.
 - Your turn: What is this? (Tap 2.) A motorcycle. Say the whole thing. (Tap 4.) This is a motorcycle.
 - e. (Point to bicycle.) What is this? (Tap 2.) A bicycle.
 - (Point to motorcycle.) What is this? (Tap 2.) A motorcycle.
- Repeat steps d and e until firm.

INDIVIDUAL TURNS

(Call on individual students to do one of the following tasks:)

- (Point to bicycle.) What is this? A bicycle.
 - Say the whole thing. This is a bicycle.
- (Point to motorcycle.) What is this? A motorcycle.

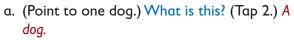
Say the whole thing. This is a motorcycle.

Exercise 12

THIS IS ING







 (Point to dogs.) What are these? (Tap.) Dogs. Say the whole thing. (Tap 3.) These are dogs.

– Repeat step a until firm.

- b. My turn: (Point to walking dog.) This dog is walking.
 - (Point to eating dog.) This dog is eating.
- (Point to sleeping dog.) This dog is sleeping.
- c. (Point to walking dog.) Your turn: Say the whole thing. (Tap 4.) *This dog is walking.*
- (Point to eating dog.) Your turn: Say the whole thing. (Tap 4.) *This dog is eating.*
- (Point to sleeping dog.) Your turn: Say the whole thing. (Tap 4.) This dog is sleeping.
 Repeat step c until firm.

.....

Exercise 13

тоисн

✓ means check student response.
Note: You and each student need a pencil for this exercise.



- d. My turn to touch a hand. (Touch.)
 - Your turn: Touch a hand. 🗸
 - Touch a pencil. ✓
 - Touch a shoe. ✓
- Repeat step d until firm.
- e. Your turn: Say: Touch a pencil. (Tap 3.) Touch a pencil.
 - Say: Touch a chair. (Tap 3.) Touch a chair.
- Say: Touch a hand. (Tap 3.) Touch a hand.

– Repeat step e until firm.

- f. Your turn: Tell me to touch a hand. (Tap 3.)
 Touch a hand. (Touch.)
- Your turn: Tell me to touch a chair. (Tap 3.) *Touch a chair.* (Touch.)
- Your turn: Tell me to touch a shoe. (Tap 3.) *Touch a shoe*. (Touch.)
- Repeat step f until firm.





- a. (Point to bus.)
 - Your turn: Is this a cat? (Tap.) No. Say the whole thing. (Tap 5.) This is not a cat.
 - Is this a car? (Tap.) No.
 Say the whole thing. (Tap 5.) This is not a car.
 - Is this a bus? (Tap.) Yes.
 Say the whole thing. (Tap 4.) This is a bus.
 Yes, this is a bus.

– Repeat step a until firm.

- b. (Point to tree.) What is this? (Tap 2.) A tree.
 - Is this a tree? (Tap.) Yes. Say the whole thing. (Tap 4.) This is a tree.
- Is this a girl? (Tap.) No. Say the whole thing. (Tap 5.) This is not a girl.
 Repeat step b until firm.

- c. (Point to car.) Is this a car? (Tap.) Yes. Say the whole thing. (Tap 4.) *This is a car*.
- Is this a bus? (Tap.) No.
 Say the whole thing. (Tap 5.) This is not a bus.
- What is this? (Tap 2.) A car. Say the whole thing. (Tap 4.) This is a car.
- d. (Point to girl.) Is this a tree? (Tap.) No. Say the whole thing. (Tap 5.) This is not a tree.
- Is this a girl? (Tap.) Yes.
 Say the whole thing. (Tap 4.) This is a girl.
- Is this a bus? (Tap.) No.
 Say the whole thing. (Tap 5.) This is not a bus.
- Repeat steps c and d until firm.

INDIVIDUAL TURNS

(Call on individual students to do one of the following tasks:)

- (Point to tree.) Is this a car? No. Is this a bus? No. Is this a tree? Yes. Is this a girl? No. Say the whole thing. This is not a girl.
- (Point to bus.) Is this a car? No. Is this a bus? Yes. Is this a tree? No. Is this a girl? No. Say the whole thing. This is not a girl.
- (Point to girl.) Is this a car? No. Is this a bus? No. Is this a tree? No. Is this a girl? Yes. Say the whole thing. This is a girl.

Exercise 15 student-teacher review

- a. I am a teacher. I am teaching English.
 - My turn: Am I a teacher or a student? (Tap 2.) A teacher.
 - Your turn: Am I a teacher or a student? (Tap 2.) A teacher.
 - b. What am I? (Tap 2.) A teacher. Say the whole thing. (Tap 4.) You are a teacher.

- What am I teaching? (Tap.) English. Say the whole thing. (Tap 4.) You are teaching English.
- Repeat steps a and b until firm.
- c. Are you a teacher or a student? (Tap 2.) A student.
- What are you? (Tap 2.) A student. Say the whole thing. (Tap 4.) I am a student.
- What are you learning? (Tap.) *English*. Say the whole thing. (Tap 4.) *I am learning English*.
- Repeat step c until firm.
- d. Say your. (Tap as you and students say:) Your.
- Say, your name is. (Tap as you and students say:) *Your name is*.
- Repeat step d until firm.
- e. (Point to yourself.) Say: Your name is [teacher's name]. (Tap 4.) Your name is [teacher's name].
 Yes, my name is [teacher's name].

Repeat step e until firm.

- f. (Point to a student.) What is your name? (Tap.) [Student responds.]
 Say the whole thing. (Tap 4.) My name is [student's name].
- (Repeat step f with several students.)
- g. (Point to yourself.) What is my name? (Tap.) [Students respond.]
 Say the whole thing. (Tap 4.) Your name is [teacher's name].

- Repeat step g until firm.

INDIVIDUAL TURNS

(Call on individual students to do one of the following tasks:)

- What is your name? [Student responds.] Say the whole thing. My name is [student's name].
- (Point to yourself.) What is my name? [Student responds.] Say the whole thing. Your name is [teacher's name].

Exercise 16

COMMAND CHAIN

means check student response. Note: Students will need a pencil for this exercise.

- a. Say touch. (Tap.) Touch.
- Say touching. (Tap as you and students say:) Touching.
- Repeat step a until firm.
- b. Say, touching a chair. (Tap 3.) Touching a chair.
- Say, touching a pencil. (Tap 3.) Touching a pencil.
- Say, touching a hand. (Tap 3.) Touching a hand.
- Repeat step b until firm.
- c. Tell me to touch a shoe. (Tap 3.) Touch a shoe. (Touch and keep touching.)
 - My turn: What am I doing? (Tap 3.) Touching a shoe.
 - Your turn: What am I doing? (Tap 3.) Touching a shoe.
- Repeat step c until firm.
- d. Tell me to touch a chair. (Tap 3.) Touch a chair. (Touch and keep touching.)
- What am I doing? (Tap 3.) Touching a chair.
- Repeat step d until firm.
- e. (Touch your shoe.) What am I doing? (Tap 3.) Touching a shoe.
 - Your turn: Touch a shoe. (Prompt students to keep touching a shoe.)
 - What are you doing? (Tap 3.) Touching a shoe.
- Repeat step e until firm.
- f. Everybody, stand up. What are you doing? (Tap 2.) Standing up.
- Sit down. What are you doing? (Tap 2.) Sitting down.
- Nod. 🗸 What are you doing? (Tap.) Nodding.
- Touch a pencil. ✓ What are you doing? (Tap 3.) Touching a pencil.
- Touch a chair. ✓ What are you doing? (Tap 3.) Touching a chair.
- Touch a hand. ✓ What are you doing? (Tap 3.) Touching a hand.
- Repeat step f until firm.

INDIVIDUAL TURNS

(Call on individual students to do one of the following tasks:)

- (Stand up.) What am I doing? Standing up.
- Touch a pencil. What are you doing? Touching a pencil.
- (Touch a chair.) What am I doing? Touching a chair.
- Clap. 🗸 What are you doing? Clapping.
- Touch a shoe. 🗸 What are you doing? Touching a shoe. • Touch a chair. ✓
 - What are you doing? Touching a chair.

Exercise 17

THESE ARE

- a. Say: This is a dog. (Tap 4.) This is a dog.
 - Say: These are dogs. (Tap 3.) These are dogs.
 - Say: These are cars. (Tap 3.) These are cars. •
 - Say: These are girls. (Tap 3.) These are girls.
 - Say: These are boys. (Tap 3.) These are boys.
- Repeat step a until firm.



- b. (Point to a cat.) What is this? (Tap 2.) A cat. Say the whole thing. (Tap 4.) This is a cat.
 - (Point to cats.) What are these? (Tap.) Cats. Say the whole thing. (Tap 3.) These are cats.
 - c. (Point to boys.) What are these? (Tap.) Boys. Say the whole thing. (Tap 3.) These are boys.
 - (Point to a boy.) What is this? (Tap.) A boy. Say the whole thing. (Tap 4.) This is a boy.
 - d. (Point to a chair.) What is this? (Tap 2.) A chair. Say the whole thing. (Tap 4.) This is a chair.
 - (Point to chairs.) What are these? (Tap.) Chairs. Say the whole thing. (Tap 3.) These are chairs.

Repeat steps b through d until firm.